





FEATURES

 Can lift up to 40 meters with a capacity of up to 40t

- Tested for 50% overload
- Grade 80 load chain and Zinc plated hand chain
- Sturdy German design, proven over 60 years
- Double ball bearing supported load wheel
- Precision-cut, machine case hardened alloy steel gears
- Fully pocketed, Spheroidal Graphite cast load chain wheel
- Anti-corrosive power-coated zinc plated parts

USPs

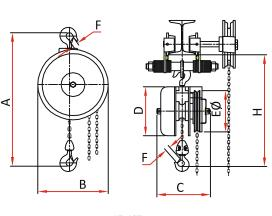
THAIN PULLEY BLOCK

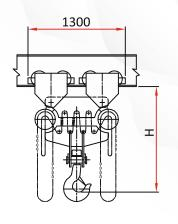
- CE and ISI Certified Product
- Unique guide roller guards the chain passage
- Load limit option available
- High strength ratchet pawl and contact surface ensures positive locking and low wear & tear
- High safety factor for the load chain
- Manages heavy-duty application with ease, even when load size is undefined

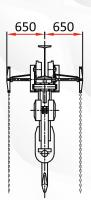
BENEFITS

- Provides ease of use for unskilled labour
- Unique design makes for superior aesthetics and rust-proof parts
- Can be designed to operate in hazardous areas
- Longer chain life allows for smooth, noiseless operation for years to come
- Assured quality, safety, and reliability

Redefining Material Handling. Since 1962







1T-10T

15T-40T

CAPACITY(T)	MT	1T	2T	3Т	5T	7.5T	10T	15T	20T	25T	30T	40T
No. of falls		1	2	1	2	3	4	6	8	10	12	16
Chain Size Dia.	mm	8	8	12	12	12	12	12	12	12	12	12
Running pull on hand chain	Kgs.	26	28	55	49	50	61	50X2	54X2	70X2	54X4	62X4
Weight at 3 metre lift (approx) Hook Susp.	Kgs.	21	30	55	70	100	126	715	755	840	1000	1250
Extra weight per additional meterlift (approx)	Kgs.	2.9	4.3	4.8	8	11.2	14.4	22	28.5	37	40	57

CAPACITY MT	А	В	С	D	ΕØ	F	H With Trolley	H With Thrust bearing in bottom block
1T	460	210	180	210	195	31	550	580
2T	560	240	180	210	195	37	665	760
3Т	750	300	225	275	270	42	925	950
5T	810	320	225	275	270	51	950	1025
7.5T	910	455	225	275	270	75	1025	1150
10T	990	515	225	275	270	75	1120	1240
15T	1790	-	-	-	-	95	1300	1300
20T	1790	-	-	-	-	95	1300	1300
25T	2000	-	-	-	-	95	1350	1350
30T	2070	-	-	-	-	155	1700	1700
40T	2200	-	-	-	-	168	1700	1700

Data tolerance ±10%

Note: - Due to continuous development and improvement specification listed above may be changed without notice.







www.indef.com





enquire@indef.com +91 (22) 489-33303









